VIRTUE BASED CLASSROOM EXPECTATIONS from EducationinVirtue.com

Thank you for downloading these classroom rules based on the virtues.

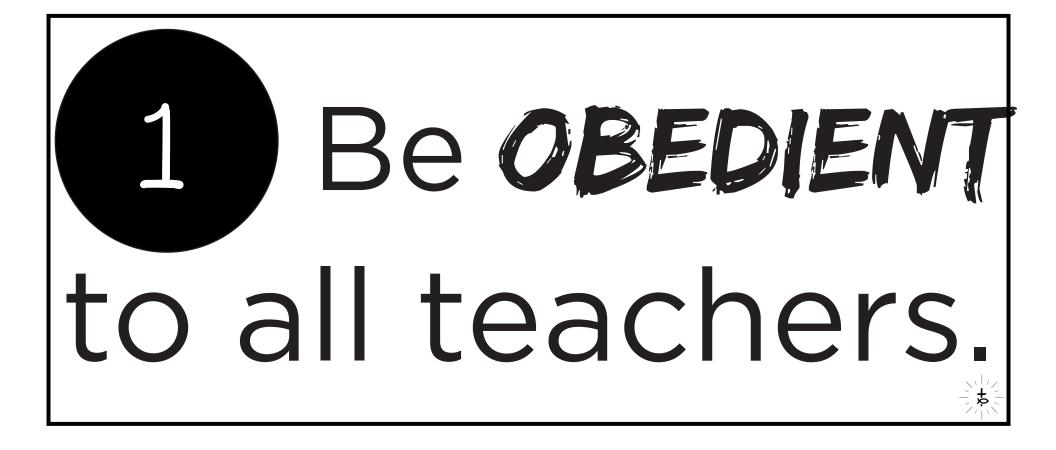
As you introduce the new expectations, take the time to educate your students in what each virtue "looks like" and "sounds like," describing the virtuous behavior you would like to see in your classroom. Use the language of the virtues when you need to redirect or have a more serious discussion with a student about inappropriate behavior.

Lastly, encourage your students to pray as they practice the virtues. "God gives the growth" (1 Cor. 3:7). The saints are marvelous examples of heroic virtues, we can reach out to them as we follow Jesus Christ as His disciples.

Any questions or comments? email info@educationinvirtue.com



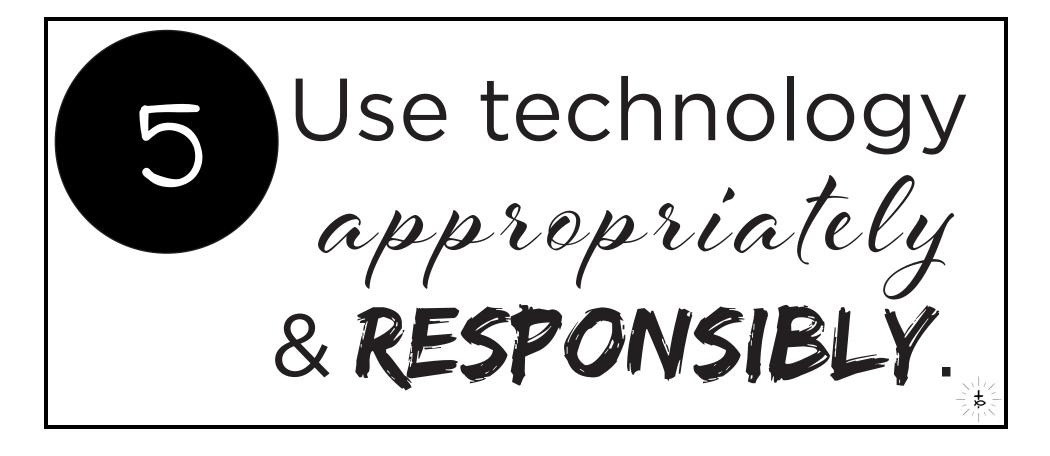


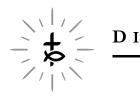












 $\mathbf{D} \ \mathbf{I} \ \mathbf{S} \ \mathbf{C} \ \mathbf{I} \ \mathbf{P} \ \mathbf{L} \ \mathbf{E} \ of \ \mathbf{C} \ \mathbf{H} \ \mathbf{R} \ \mathbf{I} \ \mathbf{S} \ \mathbf{T}$

EDUCATION IN VIRTUE TM

THANK YOU FOR VIEWING THIS eDucational resource!

Copyright Information & Terms of Use

Copyright © 2017 Education in Virtue. No part of this publication may be reproduced, transmitted, changed in any form or by any means, electronic or mechanical, without the permission in writing from the publisher.

This packet is for single teacher use only. Please do not share with colleagues. Instead, please direct them <u>www.educationinvirtue.com</u>. It is not permissible to post this packet on any online sharing website.

Published by: Education in Virtue 4101 E. Joy Road Ann Arbor, Michigan 48105 (734) 996-4245

Contact us: <u>info@educationinvirtue.com</u> www.educationinvirtue.com

FOLLOW US!

- @eduinvirtue
 - educationinvirtue

