

# DISCIPLE BADGES KIT

# How to use DISCIPLE BADGES

### **Purpose:**

Disciple Badges are a great addition to your classroom management system. They acknowledge the student(s) intentional effort to live virtuously.

### **Materials Needed:**

Printed out cards, scissors, laminating material, hole punch, and chains.

### **Instructions:**

- Use Virtue Cards to teach the students about the virtue.
- Observe the student(s) behavior
- Give student a virtue to place on chain when they have displayed the virtue

### **Note to Educator:**

If a student practices this virtue consistently, take the time to speak with him/her acknowledging their positive behavior. It is very important to express your genuine observation and how you are attuned to their growth in virtue. Living virtuously is not a reward system but a life of discipleship.









## **DISCIPLE BADGES • DISCIPLE OF CHRIST VIRTUES**


































# **DISCIPLE BADGES • DISCIPLE OF CHRIST VIRTUES**





























# **DISCIPLE BADGES • DISCIPLE OF CHRIST VIRTUES**

